

WEATHERPROOF, INTRINSICALLY SAFE - ATEX/IEC

Discrete position control and precision, non-contact position feedback with digital communication via HART® protocol in a simple, integrated package. With options for linear or rotary control valves, and remote PST/ESD initiation



TECHNICAL DATA

Agency approvals

Area classification (ATEX/IEC)

Ex II 1 G Ex ia IIC T4 Ta = -40°C to +80°C

Ex II 3 G Ex nA IIC T4 Ta = -40°C to +80°C

D430 IP55 D450 IP67 D451 IP68

D431 Approvals pending

Enclosures

D430/D431 Engineered resin

D440/D441 Low copper content aluminum

D450/D451 Stainless steel

FEATURES

- Microprocessor based technology allows digital communication via HART® protocol.
- Remote and local partial stroke test (PST) and emergency shut down (ESD) initiated remotely via HART® signal for safety system applications.
- Optional external button to initiate partial stroke test.
- Valve position measurement via a noncontact magnetic pick-up eliminates mechanical drive arms or linkages increasing reliability in high cycle applications or where vibration is present.
- Highly visible position indicator.
- Models D430 and D431 feature corrosionresistant resin enclosure.
- Models D440 and D441 feature low copper content aluminum enclosure with polyurethane enamel coating.
- Models D450 and D451 feature heavy duty stainless steel enclosure.

GENERAL APPLICATION

Digital EPIC position transmitters are ideal for applications with sophisticated process patterns and those that require partial stroke testing (PST) or remote emergency shut down (ESD) initiation.

WEATHERPROOF, INTRINSICALLY SAFE - ATEX/IEC

TECHNICAL SPECIFICATIONS

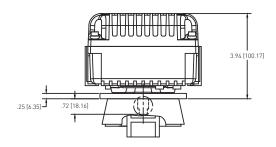
Conduit entries	M20, M25, 1/2"NPT, 3/4"NPT
Output	4 - 20 mA proportional to valve position
Terminal voltage required	10 to 30 V
Linearity*	± 1.0% F.S.
Span adjustment	60° to 120°
Zero adjustment	30% of calibration span
Resolution	≤ 0.05% F.S.
Hysteresis	Negligible
Standard operating temperature range**	-40°C to +85°C
Temperature effect	< 0.01% F.S./°C
Temperature effect Humidity	< 0.01% F.S./°C 10% to 90% non-condensing
•	
Humidity	10% to 90% non-condensing
Humidity Voltage effect	10% to 90% non-condensing ≤ 0.2% F.S. from 10 V DC to 30 V DC
Humidity Voltage effect Reverse polarity	10% to 90% non-condensing ≤ 0.2% F.S. from 10 V DC to 30 V DC Protected
Humidity Voltage effect Reverse polarity Mounting attitude	10% to 90% non-condensing

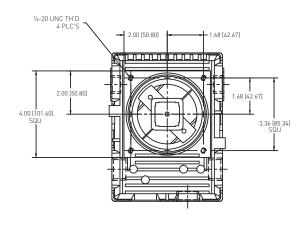
NOTES

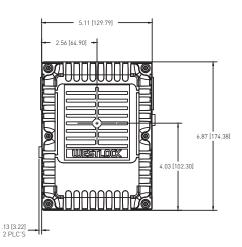
- * Linearity is applicable for stroke 2" and under for linear application.
- ** Engineered resin enclosures -23°C to +85°C for hazardous area use.

WEATHERPROOF, INTRINSICALLY SAFE - ATEX/IEC

DIMENSIONS MODEL D430 / D440







Dimension in inches, metric dimension (mm) in parentheses

TECHNICAL SPECIFICATIONS

Materials of construction

Enclosure	Engineered polyamide resin
	Low copper content aluminum polyurethane coated
Hardware	Stainless steel
Beacon visual indicator	Co-polyester

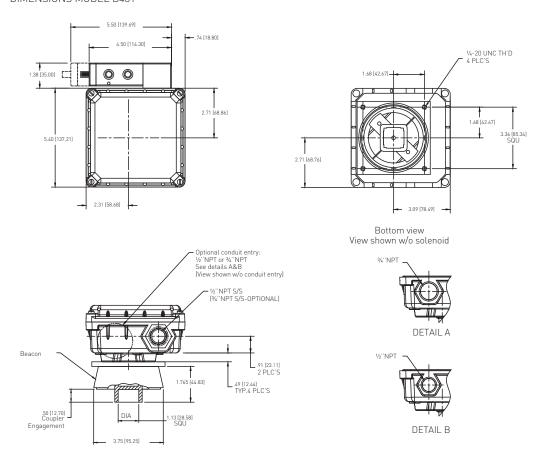
Please consult your sales office for any other requirements

NOTES

Conduit entries

WEATHERPROOF, INTRINSICALLY SAFE - ATEX/IEC

DIMENSIONS MODEL D431



Dimension in inches, metric dimension (mm) in parentheses

TECHNICAL SPECIFICATIONS Materials of construction

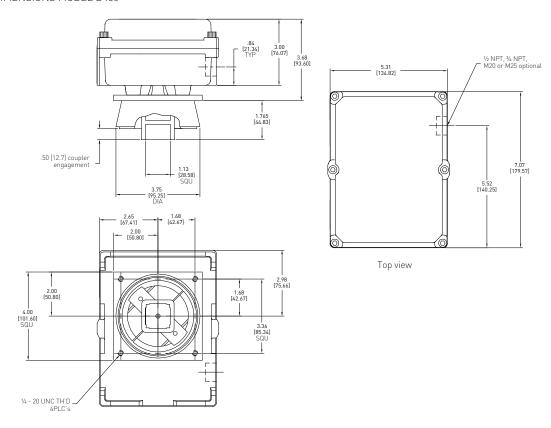
Enclosure	Engineered polyamide resin
Hardware	Stainless steel
Beacon visual indicator	Co-polyester

Please consult your sales office for any other requirements

NOTES

Conduit entries

DIMENSIONS MODEL D450



Dimensions in inches, metric dimension (mm) in parantheses.

TECHNICAL SPECIFICATIONS

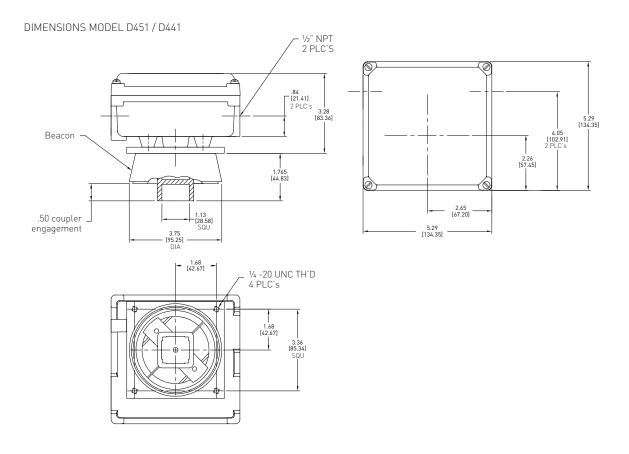
Materials of construction	
Enclosure	Stainless steel with electropolished finish
Hardware	Stainless steel
Beacon visual indicator	Co-polyester

Please consult your sales office for any other requirements

NOTES

Conduit entries

WEATHERPROOF, INTRINSICALLY SAFE - ATEX/IEC



Dimensions in inches, metric dimension (mm) in parantheses.

TECHNICAL SPECIFICATIONS Materials of construction

Materials of construction	
Enclosure	Stainless steel with electropolished finish
	Low copper aluminum polyurethane coated
Hardware	Stainless steel

Beacon visual indicator Co-polyester

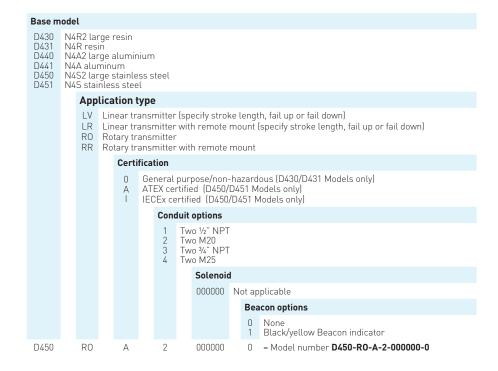
Please consult your sales office for any other requirements

NOTES

Conduit entries



MODELS D430/D431/D450/D451 SELECTION GUIDE



NOTES

Specifying your control transmitter

Specifying a control transmitter is a complex process as there are many variables which affect each individual application. To ensure that you receive the best possible combination for your control and monitoring requirement, please contact your local sales office for advice and guidance from one of our experts.

Hazardous area classification

Please see our data sheet for further information on the global standards affecting the specification and installation of equipment in hazardous areas.



 $\textbf{Westlock.} \ \text{We reserve the right to change designs and specifications without notice.}$